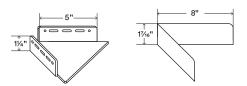
Load Capacity (lbs.)

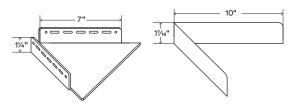
80

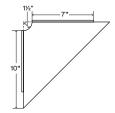




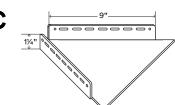


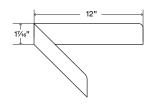
В

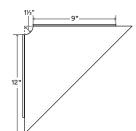




C







## About Wink

Shelf constructed with 11 gauge hot-rolled steel.

Manufactured from top-quality American steel made with 70% recycled content.

Designed & crafted by radically talented humans right here in the U.S. of Awesome.

Shelfology radically recycles all production metal, wood and cardboard waste.

WARNING: All shelves must be installed properly into studs or with wall anchors. Failure to do so may result in saggy shelves, falling objects, or even injury.

Drawings are representations only and not to scale.

© Shelfology 2025

Figure	Load (lbs)	Length	Shelf Depth	Weight (lbs)
A	80	8"	8"	2.012
В	80	10"	10"	2.932
С	80	12"	12"	3.993



