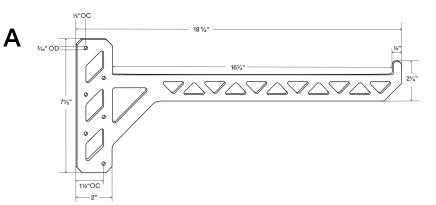
Studly

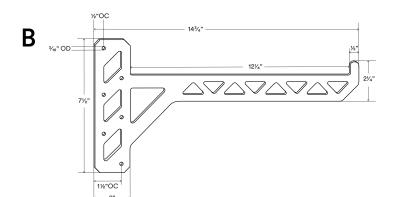
Load Capacity (lbs)

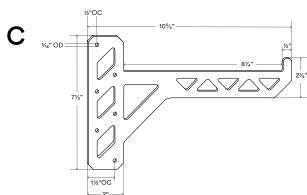
100-600

Shelf Depth Range (in)

1034-1834







About Studly Utility Bracket

Made from $\frac{1}{4}$ " thick hot-rolled steel.

Screw holes are set $\frac{1}{2}$ " and $\frac{1}{2}$ " OC from back edge of bracket.

Screw holes are ¾"outside diameter (OD).

Supports 100 to 600lbs. per bracket when correctly mounted.*

Designed & engineered in the U.S. of Awesome.

Shelfology radically recycles all production metal, wood and cardboard waste.

**WARNING: All brackets must be installed into studs or posts. Failure to do so may result in saggy brackets, falling objects, or even injury.

***Drawings are representations only and not to scale.

© Shelfology 2025

Figure	Bracket Depth	Bracket Thickness	Shelf Depth	Weight (lbs)	Load	
A	18¾"	1/4"	16"	2.27	100lbs	
В	14¾"	1/4"	12"	1.93	200lbs	
С	10¾"	1/4"	8"	1.59	600lbs	



