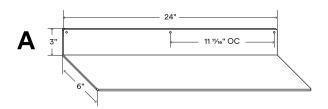
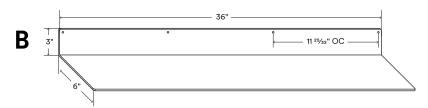
Load Capacity (lbs.)

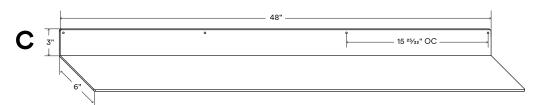
15-30*

Shelf Depth (in.)

6







About Bender FM 3

Shelf constructed with 14 gauge hot-rolled steel.

Screw holes are set 5/16" OC from each end.

Supports 7.5lbs per linear foot.

Custom depths and lengths available upon request.

Manufactured from top-quality American steel made with 70% recycled content.

Designed and produced in beautiful middleof-nowhere Idaho, with sweat, tears, and Ameri-quality awesomeness.

Shelfology radically recycles all production metal, wood and cardboard waste.

WARNING: All shelves must be installed properly into studs or with wall anchors. Failure to do so may result in saggy shelves, falling objects, or even injury.

**
Drawings are representations only and not to scale

© Shelfology 2023

Figure	Load	Back bar Height	Screw Hole Spacing (OC)	Weight (lbs)
A	15 lbs	3"	1111/16"	4
В	22.5 lbs	3"	11 ²⁵ / ₃₂ "	5 ¾
С	30 lbs	3"	15 ²⁵ / ₃₂ "	7 ½

