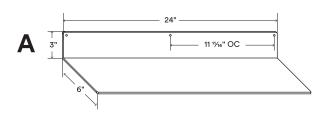
Bender FM 3

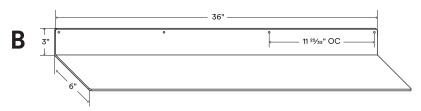
Load Capacity (lbs.)

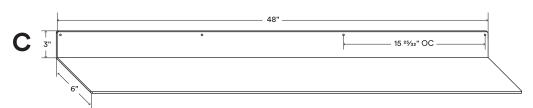
15-30*

Shelf Depth (in.)

6







About Bender FM 3

Shelf constructed with 14 gauge hot-rolled

Screw holes are set 5/16" OC from each end.

Supports 7.5lbs per linear foot.

Custom depths and lengths available upon request.

Manufactured from top-quality American steel made with 70% recycled content.

Designed & crafted by radically talented humans right here in the U.S. of Awesome.

Shelfology radically recycles all production metal, wood and cardboard waste.

WARNING: All shelves must be installed properly into studs or with wall anchors. Failure to do so may result in saggy shelves, falling objects, or even injury.

Drawings are representations only and not to scale.

© Shelfology 2025



Figure	Load	Back bar Height	Screw Hole Spacing (OC)	Weight (lbs)
A	15 lbs	3"	1111/16"	4
В	22.5 lbs	3"	11 ²⁵ / ₃₂ "	5 ¾
С	30 lbs	3"	15 ²⁵ / ₃₂ "	7 ½

