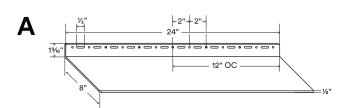
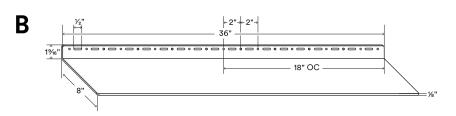
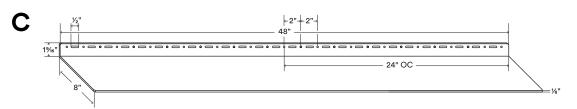
Beefy Bender 48-96*

Load Capacity (lbs.)

Shelf Depth (in.)









About Beefy Bender

Shelf constructed with 11 gauge hot-rolled

Screw holes are set 5/16" OC from each end and continue every 2" down length of shelf

Manufactured from top-quality American steel made with 70% recycled content.

Designed and produced in beautiful middle-of-nowhere Idaho, with sweat, tears, and Ameri-quality awesomeness.

Shelfology radically recycles all production metal, wood and cardboard waste.

WARNING: All shelves must be installed properly into studs or with wall anchors. Failure to do so may result in saggy shelves, falling objects, or even injury.

Drawings are representations only and not

© Shelfology 2023

Figure	Load	Length	Shelf Depth	Shelf Thickness	
A	48 lbs	24"	8"	11ga. (1/8")	
В	72 lbs	36"	8"	11ga. (1/8")	
С	96 lbs	48"	8"	11ga. (1/8")	
D	NA	24", 36", 48"	NA	NA	





